SET KOMPAS

Floorstanding WC rimless combination with cistern without fixing holes for floor fixation 82715.3

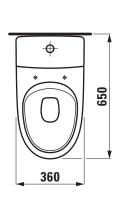


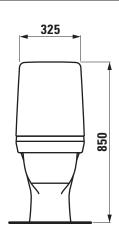
TECHNICAL DATA		
Order no.	82715.3	
Certified to	EN 997	
Specification	Washdown for 4,5/3-I-flush, Charge 782	
	with cistern flushing mechanism,	
	water condensation insulation,	
	Dual-Flush (4,5/3-I-flush), water inlet bottom	
	right 1/2" brass	
Special specification	with shut-off valve, Charge 783	
Outlet	horizontal	
	VARIO, vertical 70 - 250 mm	
Weight	33,0 kg	
Accessories excl.	Seat and cover, order no. 89115.0, 89115.2	
	Seat and cover with automatic lowering system,	
	order no. 89115.1	

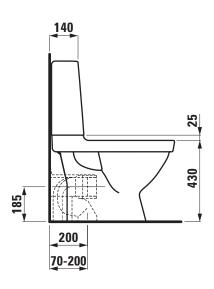
	Mounting acc. excl.	for VARIO-outlet 70 - 160 mm LAUFEN-	
		connection, order no. 89009.2	
_		for VARIO-outlet 160 - 250 mm only LAUFEN-	
		connection, order no. 89902.5	
	Colours	see colour table	
	SPECIFICATION TEXT		
	Floorstanding WC rimless washdown Laufen-KOMPAS, sanitary ceramic,		
	with cistern Dual-Flush (4,5/3-I-flush)		
_	EN 997, 4,5/3-I-flush, dimensions 360 x 650 x 850 mm		
	outlet horizontal, VARI	outlet horizontal, VARIO vertical 70 - 250 mm, back to wall	
_	Special feature: rimless, concealed surfaces directing water are fully		
_	glazed throughout, vac	cuum checked	

Further options / accessories: Surface refinement LCC, with shut-off valve option 783, WC seat and cover, 89115.0, 89115.2, WC seat and

TECHNICAL DRAWINGS / S 1 : 20







cover with automatic lowering 89115.1

Order no. 82715.3